Aalto University endowment sustainability report

31.12.2021



Policy summary

The endowment is committed to responsible investing and is managed in a sustainable way. Aalto University is a signatory to the Principles of Reponsible Investing (PRI).

The endowment invests via funds meaning the security selection is outsourced. We use both passive index funds and active investment strategies.

From our passive investments we exclude UN Global Compact violators, controversial weapons, thermal coal and oil sands production.

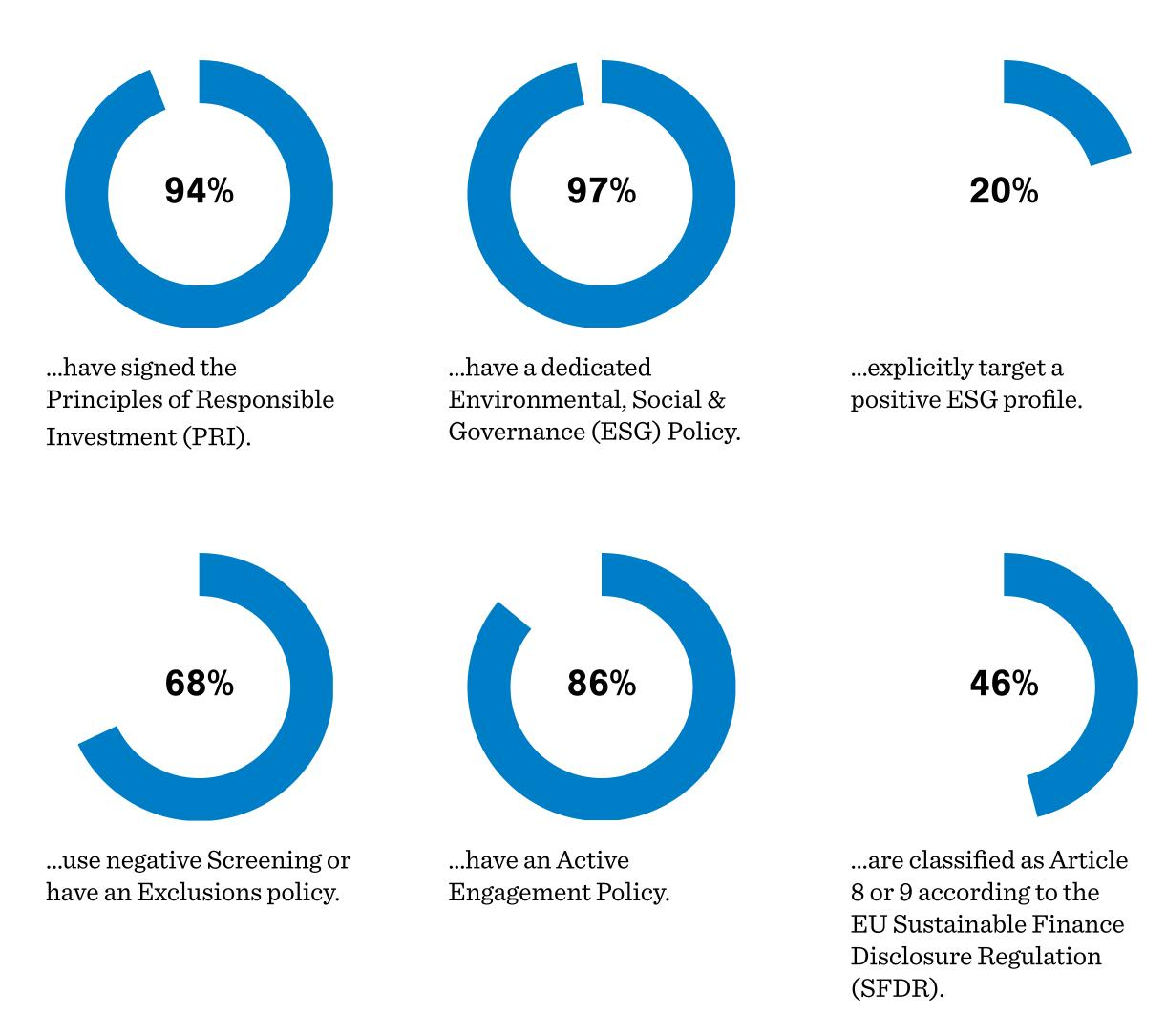
Active managers are required to engage with companies and integrate sustainability analysis to investment decisions.

We aim to benefit from the transition towards a more sustainable society and prefer investments with a positive sustainability profile.

We target a carbon neutral portfolio in the long run while significantly reducing the carbon intensity of the portfolio in the medium term.

Portfolio sustainability profile

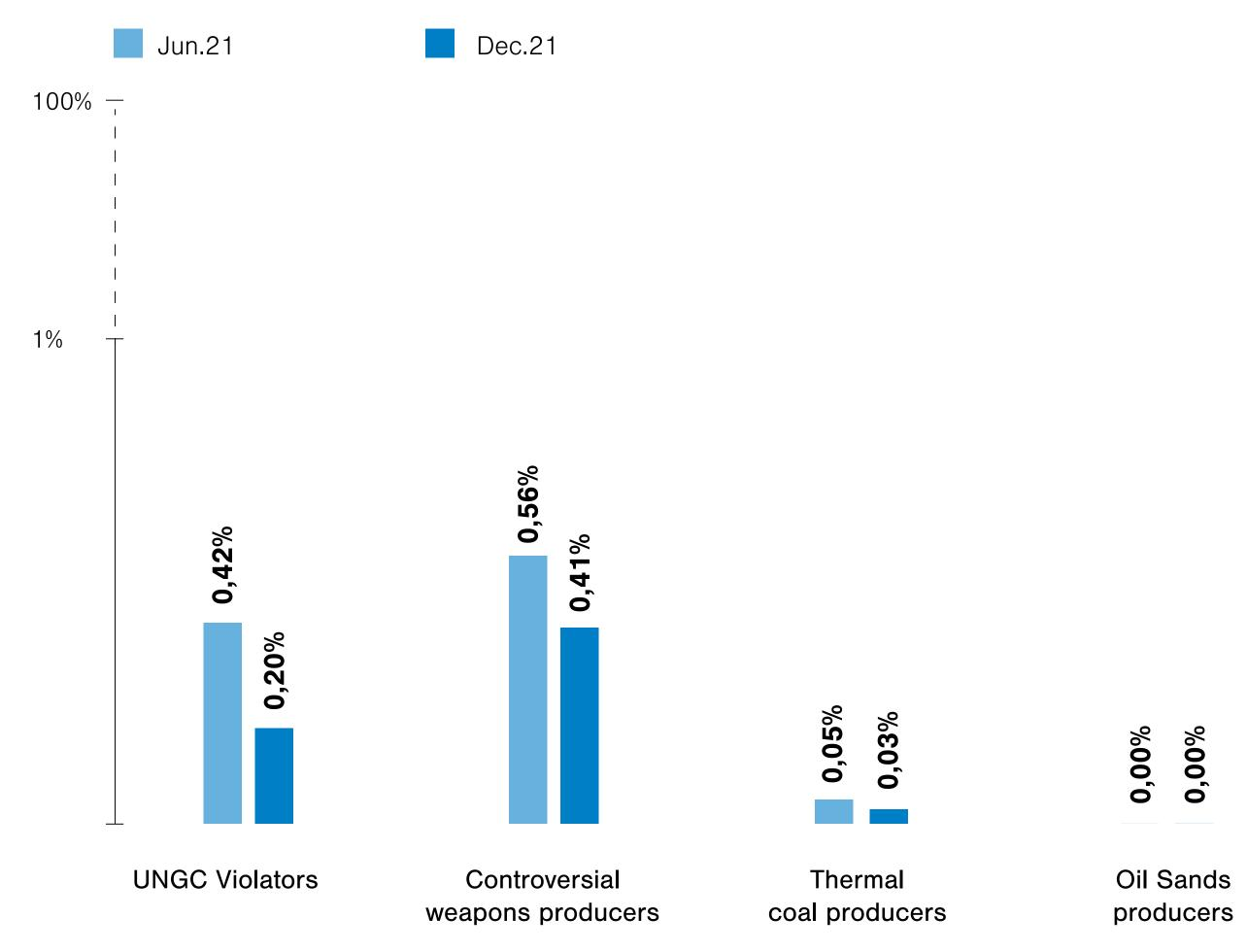
Of our external managers...



Data collected by surveying all external managers. Figures weighted by invested capital.

Norms violations and high sustainability risks

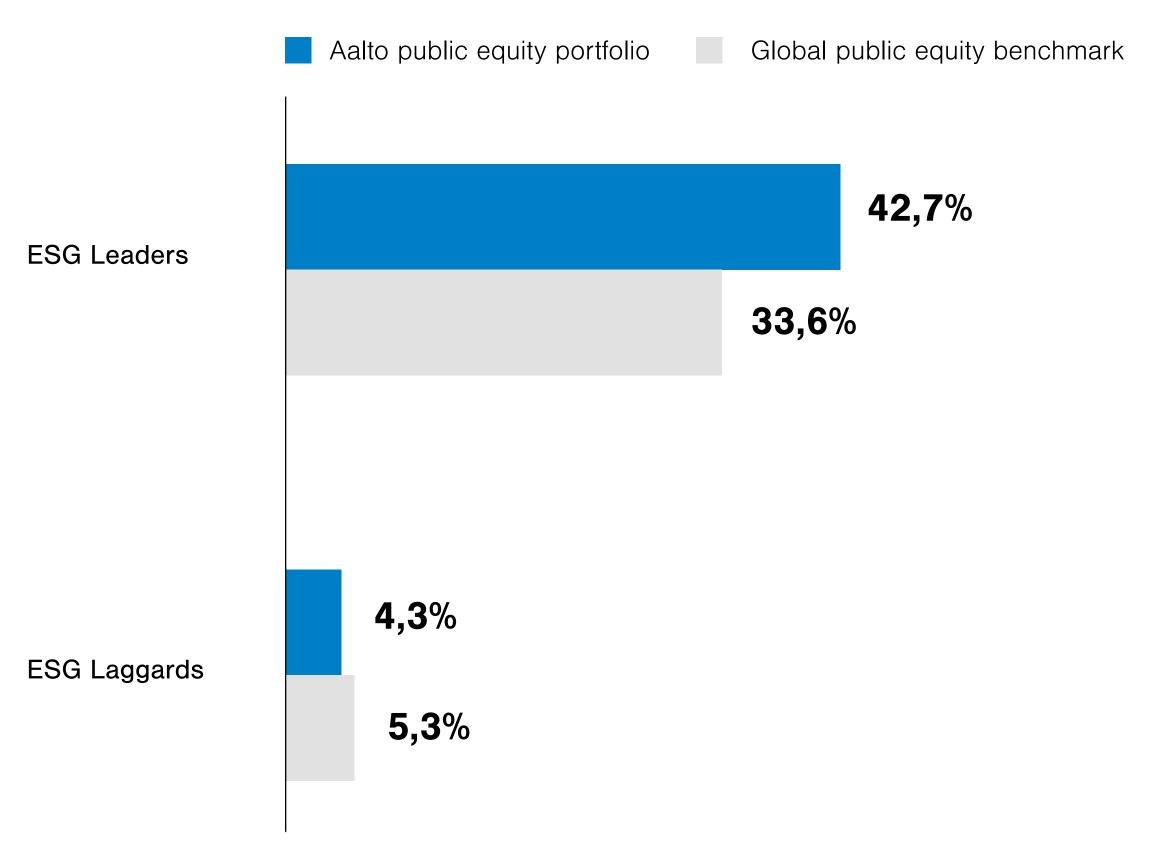
Holdings based screening of UN Global Compact violators (UNGC) and business involvement in high risk sectors. Figures as a % of capital in mutual funds and ETFs investing in listed corporate securities. 56% of the endowment portfolio covered.



Public equity portfolio sustainability profile

ESG profile analyzed using external ESG rating and emissions data. Public equities cover 53% of the endowment portfolio.

ESG rating profile

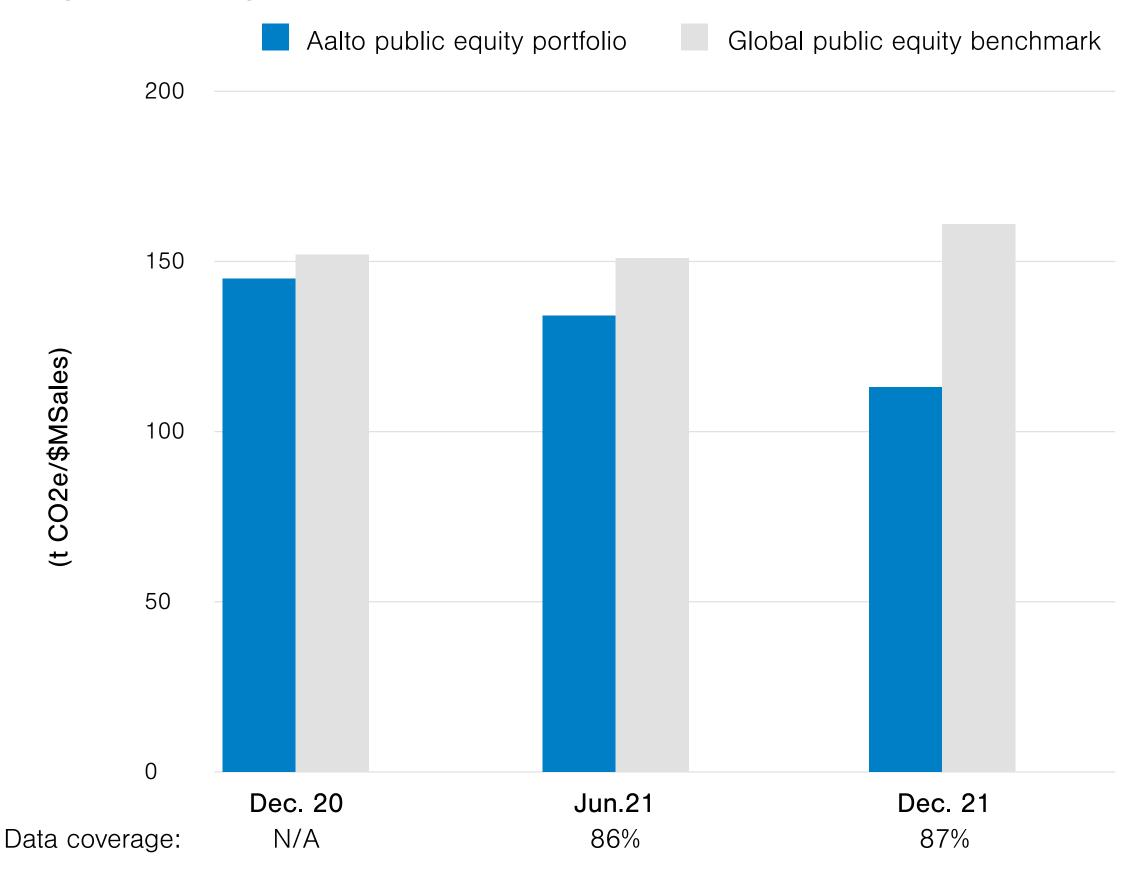


According to MSCI definition, Leaders are rated AAA or AA, Laggards are rated B or CCC. The data coverage for the Aalto Public equity portfolio is 88.7% and the figures have been rescaled to represent this sub-group. The benchmark coverage is 99.6%.

Public equity portfolio sustainability profile

ESG profile analyzed using external ESG rating and emissions data. Public equities cover 53% of the endowment portfolio.

Weighted average carbon intensity*



*The Dec.20 and Jun.21 benchmark numbers have been restated to match the calculation method and data source of the endowment portfolio.

Sources

Sustainalytics, Bloomberg, MSCI, Aalto Endowment 2021 ESG Survey, Aalto Endowment Policy for Sustainable Investment.

Disclaimers:

© 2021 Sustainalytics. All Rights Reserved. The information, data, analyses and opinions contained herein: (1) includes the proprietary information of Sustainalytics; (2) may not be copied or redistributed except as specifically authorized; (3) do not constitute investment advice nor an endorsement of any product or project; (4) are provided solely for informational purposes; and (5) are not warranted to be complete, accurate or timely. Sustainalytics is not responsible for any trading decisions, damages or other losses related to it or its use. The use of the data is subject to conditions available at https://www.sustainalytics.com/legal-disclaimers.

